ACmaxx / GreenTech EC-compact fans technical information	126
ACmaxx / GreenTech EC-compact fans overview	130
ACmaxx / GreenTech EC-compact fans axial fans	131



Technical information

Progress made by ebm-papst

The best example: The ACmaxx fans from ebm-papst, which, thanks to an ingenious yet simple improvement over conventional AC fans, provide substantial benefits.

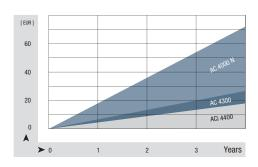
The aim in developing the new ACmaxx series was to raise the technology standard of the conventional AC fan significantly and, in the process, facilitate the transition to the new technology by retaining the overall mounting dimensions. In short, to ensure the fans can be replaced 1:1 without any peripheral changes or changes to the voltage situation. ebm-papst offers two generations of ACmaxx products that meet different needs.



What ACmaxx and GreenTech EC-compact fan have in common:

Energy efficiency

The drive concept is based on state-of-the-art GreenTech EC technology with outstanding motor efficiency. Compared to AC fans of the same size, ACmaxx energy consumption is up to 77% lower—for higher cooling capacity! The energy balance alone means that the products pay for themselves after only a few months. The savings over the entire service life, especially in systems with multiple fans, is considerable.

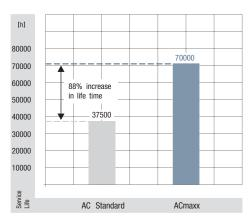


Independent of mains frequency and mains voltage

The ACmaxx and GreenTech EC-compact fans are prepared for direct connection to all AC voltages and frequencies. The speed, and thus important properties of the fan such as air flow and noise, are independent of the power frequency and do not change, even within the defined voltage range. Voltage fluctuations in the power system are automatically compensated for.

Long service life

The efficiency of ACmaxx and GreenTech EC-compact fan motors is up to 75% higher than that of conventional AC fan variants. This not only saves energy, it also means less intrinsic heating in the motor. The reduced heating has a direct, positive effect on the bearing system, which is why the fans have a service life that is up to 85% longer! This also lengthens the service and maintenance intervals significantly. The expense of replacement fans, and even more expensive downtimes, are kept to a manageable minimum.



ebmpapst

Safety

- Safety certifications: UL, CSA and VDE 0805 / EN60950.
 VDE 0700 / EN60335 on request.
- Our fans have the CE mark of conformity.
- EMC protection:
 - > EN61000-4-4 Level 1 (1 kV or 2 kV)B
- > EN61000-4-2 Level 8 kV/15 kV or 4 kV/8 kV
- > EN61000-4-3
- > EN61000-4-6
- > EN61000-4-8
- > EN55022 Class B

Ambient influences

AC fans are extremely common and are used in a wide variety of applications. In control cabinet cooling, beer coolers, cooling cabinets, wood-burning stoves, medical devices — all have different requirements for resistance to ambient influences. ACmaxx and GreenTech EC-compact fans offer the same features for protection against moisture, splash water and rough ambient conditions.

Particular design features of the GreenTech EC-compact fans (ACi 4400):

GreenTech EC-compact fans is more compact!

As large as existing AC fans – and not a bit larger. This is the most outstanding feature of the new GreenTech EC-compact fans ACi 4400. Even in the hub area, the fan does not differ from typical 119x119x38 mm AC fans. Out with the AC, in with the GreenTech EC-compact fans ACi 4400 – it's that simple.

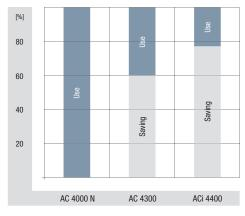


Total Control Control

ACmaxx GreenTech EC-compact fans

GreenTech EC-compact fans is more efficient!

ACmaxx saves energy, and the GreenTech EC-compact fans generation saves even more. While an AC fan at 50 Hz can barely reach an overall efficiency of 5-6%, the ACmaxx makes it to approx. 20-25%. With the new GreenTech EC-compact fans ACi 4400, a remarkable level of up to 30% is reached. This is the result of the optimisation of the entire package made up of drive, electronics, AC/DC conversion and aerodynamics. Thus the new GreenTech EC-compact fans series boasts energy savings of almost 75% compared to the corresponding AC fan, thus providing significantly-higher savings than the 40% level of the old AC 4300 generation.



GreenTech EC-compact fan is quieter!

The GreenTech EC-compact fan ACi 4400 is quieter! Quieter than AC fans and quieter than the existing ACmaxx generation. The reason for this is the optimised aerodynamics and the drive, which is optimised for minimum structure-borne noise. Thus the fan is only half as loud at comparable air performance, and is up to 6 dB(A) quieter at some operating points.

Speed independent of voltage and frequency

For the GreenTech EC-compact fans ACi 4400, the speed, and thus the air flow and operating noise, are independent of the supply voltage and power frequency.

Versions are available for 115 VAC with a voltage range from 85 to 132 VAC and 230 VAC with a voltage range of 195 to 265 VAC. Voltage fluctuations and frequency differences in the power system are compensated for automatically.

Technical information

Particular design features of the ACmaxx:

Prepared for all AC voltages

These models have a very wide voltage range from 85 to 265 VAC – the global voltage range, so to speak. This enables the fan to be used around the world, opening up large savings potentials. In addition to reduced logistics effort and stock-keeping, worldwide availability is key. ACmaxx is compatible with every supply voltage—no switching needed. From 85 to 265 volts and mains frequencies of 50 and 60 hertz. Voltage fluctuations in the power system are automatically compensated for.

You can find further information about these fan options in the "Specialised fans" chapter, starting on page 107.

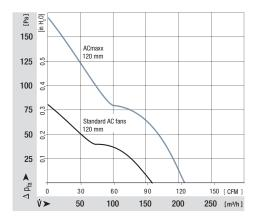
Or you can simply contact our application engineers to discuss your ideal ACmaxx or GreenTech EC-compact fan.

Higher performance

Unlike conventional AC technology, the state-of-the-art drive concept of this fan series is not linked to a fixed power frequency. This allows the motor speed to be increased over a wide range. Thus ACmaxx provides significantly higher air flow and significantly increased pressure.

Higher flexibility

The flexibility of ACmaxx is one-of-a-kind. With its intelligent features, ACmaxx can be individually adapted to the specific application: standby mode, overload mode at peak times or night reduction all the way to temperature-controlled quiet operation are all possible. From speed setting to alarm or speed signal outputs, ACmaxx offers optional interfaces with which you can quickly and easily implement operation monitoring.





Optional special versions

Information on pictograms

On the pages of the catalogue and on the following overview pages, the pictograms illustrated below provide information about technically possible special versions in the fan line presented.

Please note that these special versions are not possible for all voltages and speeds, and not in all combinations.

The special versions are designed for specific customers and projects and are not usually available off the shelf.



Speed signal

The fan uses a separate wire to output information about its speed, and thus about the speed of the rotor. For technical details, please refer to page 110.



Go / No-go alarm

The fan uses a separate wire to output a static signal when it is stationary, thus providing information about whether or not the rotor is turning. For technical details, please refer to page 117.



Alarm with limit speed

If the speed drops below a certain level defined in the fan's electronics, the fan will emit a static signal, thus providing information about whether or not the rotor is turning. For technical details, please refer to page 114.



External temperature sensor

An NTC is connected to the fan via a separate wire and the fan changes its speed depending on the temperature at the NTC. For technical details, please refer to page 120.



Internal temperature sensor

In this case, the NTC is integrated into the fan and the fan changes its speed depending on the temperature at the NTC. For technical details, please refer to page 120.



PWM control input

The speed of the fan can be changed via a pulse-width-modulated signal. This signal is applied to a specially provided wire. For technical details, please refer to page 121



Analogue control input

The speed of the fan can be changed via a control voltage. This control voltage is applied to a specially provided wire. For technical details, please refer to page 121.



Multi-option control input

The fan has a control input that the user can trigger either using a PWM signal, an analogue signal or a resistor. For technical details, please refer to page 122.



Protection against moisture

Protection for the fan's electronics against moisture and condensation. For technical details, please refer to page 123.



IP 54

Protection of motor and PCB board against splashed water and humidity. For technical details, please refer to page 123.



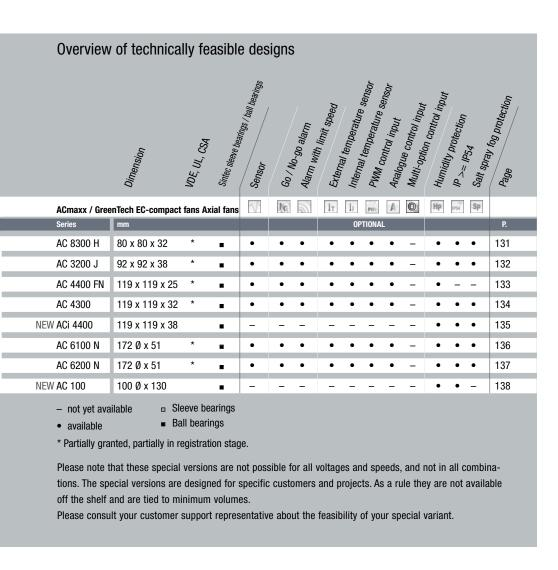
Protection against salt spray fog

Protection of fan against the damaging effects of salt spray fog. For technical details, please refer to page 123.

Fans for AC operation

Overview of air performance

Dimension	Series	Air flow															Page	
mm		m ³ /h	10	20	30 4	40 :	50 60	70 80 90	100	20	0 ;	300	400 •	500 600 700 800 900 1000	2	000	3000	
□ 80 x 32	AC 8300 H	80															131	
□ 92 x 38	AC 3200 J	144															132	
□ 119 x 25	AC 4400 FN	205															133	
□ 119 x 32	AC 4300 H	204															134	
NEW	ACi 4400 100.	.180															135	
172 Ø x 51	AC 6100 N	350															136	
172 Ø x 51	AC 6200 N	350															137	
NEW 98,5 Ø x 130	AC 100 NR 80.	.135															138	



ebmpapst

epresentatives

max. 80 m³/h

ACmaxx axial fans

Series AC 8300 H 80 x 80 x 32 mm



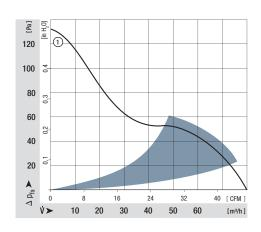
Highlights:

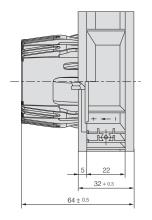
- Universally suitable for all AC voltages between 85 and 265 V.
- Fan speed not dependent on line frequency.
- Significantly reduced power consumption compared to conventional AC fans.
- Open loop speed control, sensor and alarm signal possible on request.

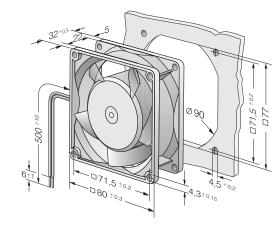
General attributes:

- Material: fibreglass-reinforced plastic. PA impeller, PBTP housing.
- Fully integrated electronic commutation.
- Protected against locking.
- Connection via single strands AWG 22, TR 64. Bared and tin-plated.
- Air exhaust over struts. Direction of rotation clockwise, seen on rotor.
- Mass: 325 g.

	Curve
Type m ³ /h CFM V Hz VAC dB(A) Bel(A) □/□ Watts RPM °C Hours Hours	
AC 8300 H 80 47,1 115 / 230 50 / 60 85 265 48 6,2 ■ 7,5 5 000 -20+75 55 000 / 25 000 1	1



























max. $144 \text{ m}^{3/h}$

ACmaxx axial fans

Series AC 3200 J 92 x 92 x 38 mm



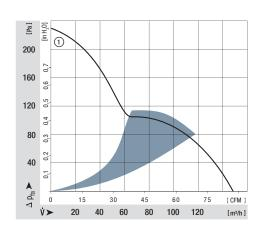
Highlights

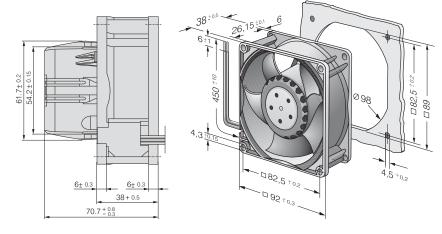
- Universally suitable for all AC voltages between 85 and 265 V.
- Fan speed independent of power frequency.
- Significantly reduced power consumption compared to conventional AC fans.
- Open loop speed control, sensor and alarm signal possible on request.
- Rigid compression curve for high air flow at high back pressure.
- Innovative impeller with winglets for low noise levels.

General attributes:

- Material: fibreglass-reinforced plastic. PA impeller, PBTP housing.
- Fully integrated electronic commutation. Protected against locking.
- Connection via single strands AWG 22, TR 64. Bared and tin-plated.
- Air exhaust over struts. Direction of rotation clockwise, seen on rotor.
- Mass: 325 g.

Nominal data	Air flow	Air flow	Nominal voltage	Frequency	Voltage range	Sound pressure level	Sound power level	Sintec sleeve bearings Ball bearings	Power input	Nominal speed	Temperature range	Service life L ₁₀ at 40 °C at Tmax	Curve	
Туре	m ³ /h	CFM	V	Hz	VAC	dB(A)	Bel(A)	■/■	Watts	RPM	°C	Hours Hours		
AC 3200 JH	144	84,8	115 / 230	50 / 60	85 265	55	6,4		11	6 800	-20+70	70 000 / 35 000	1	























max. $205 \text{ m}^3/\text{h}$

ACmaxx axial fans

Series AC 4400 FN 119 x 119 x 25 mm

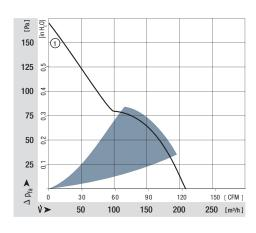
Highlights:

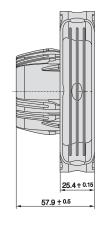
- Universally suitable for all AC voltages between 85 and 265 V.
- Fan speed independent of power frequency.
- Significantly reduced power consumption compared to conventional AC fans.
- Open loop speed control, sensor and alarm signal possible on request.
- Rigid compression curve for high air flow at high back pressure.
- Innovative impeller with winglets for low noise levels.

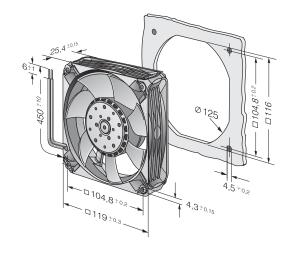
General attributes:

- Material: fibreglass-reinforced plastic. PA impeller, PBTP housing.
- Fully integrated electronic commutation. Protected against locking.
- Connection via single strands AWG 22, TR 64. Bared and tin-plated.
- Air exhaust over struts. Direction of rotation counter-clockwise, seen on rotor.
- Mass: 370 g..

Nominal data	Air flow	Air flow	Nominal voltage	Frequency	Voltage range	Sound pressure level	Sound power level	Sintec sleeve bearings Ball bearings	Power input	Nominal speed	Temperature range	Service life L ₁₀ at 40 °C	at⊤max	Curve
Туре	m ³ /h	CFM	V	Hz	VAC	dB(A)	Bel(A)	□/■	Watts	RPM	°C	Hours I	Hours	
AC 4400 FNN	205	120,7	115 / 230	50 / 60	85 265	53	6,2		12	4 850	-20+70	60 000 / 3	30 000	1

























ACmaxx axial fans

Series AC 4300 119 x 119 x 32 mm



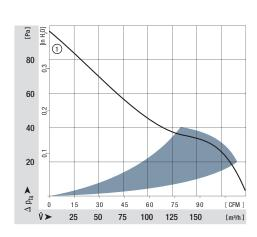
Highlights:

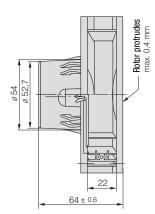
- Universally suitable for all AC voltages between 85 and 265 V.
- Fan speed independent of power frequency.
- Significantly reduced power consumption compared to conventional AC fans.
- Open loop speed control, sensor and alarm signal possible on request.

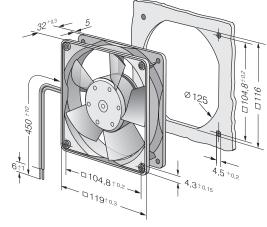
General attributes:

- Material: fibreglass-reinforced plastic. PA impeller, PBTP housing.
- Fully integrated electronic commutation.
- Protected against locking.
- Connection via single strands AWG 22, TR 64. Bared and tin-plated.
- Air exhaust over struts. Direction of rotation clockwise, seen on rotor.
- Mass: 325 g.

Nominal d	lata	Air flow	Air flow	Nominal voltage	Frequency	Voltage range	Sound pressure level	Sound power level	Sintec sleeve bearings Ball bearings	Power input	Nominal speed	Temperature range	Service life L ₁₀ at 40 °C	atTmax	Curve	
Туре		m ³ /h	CFM	V	Hz	VAC	dB(A)	Bel(A)	■/■	Watts	RPM	°C	Hours	Hours		
AC 4300 H		204	120,1	115 / 230	50 / 60	85 265	51	6,4	-	11	3 400	-20+70	45 000 /	22 500	1	

























 $max.~180~m^3/h$

GreenTech EC-compact fans axial fans

Series ACi 4400 119 x 119 x 38 mm



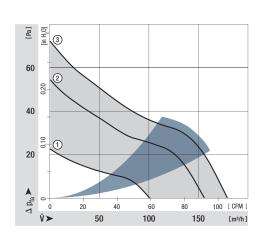
Highlights:

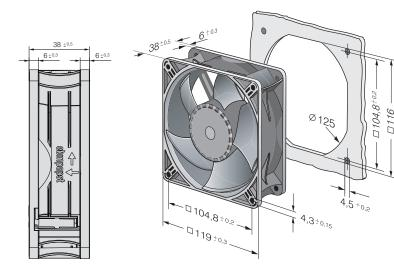
- Energy efficient AC fan with EC technology.
- Conversion and drive electronics fully integrated.
- Significant lower power consumption than existing AC fans.
- Significantly lower noise than existing AC fans.
- Significant higher service life than existing AC fans.
- Fan speed not dependent on line frequency.

General characteristics:

- Material: fibreglass-reinforced plastic. Impeller PA, housing PBT.
- Electronic locked rotor protection.
- Electrical connection via 2 flat plugs 2,8 x 0,5 mm, flying leads optional.
- Air exhaust over struts, direction of rotation clockwise, seen on rotor.
- Mass: 250 g.

	Nominal data	Air flow	Air flow	Nominal voltage	Voltage range	Sound pressure level	Sound power level	Sintec sleeve bearings Ball bearings	Power input	Nominal speed	Temperature range	Service life L ₁₀ (40 °C) ebm-papst Standard Service life L ₁ 0 (Tmax) ebm-papst Standard	Life expectancy L ₁₀ $^{\Delta}$ (40 °C)	Curve
	Туре	m ³ /h	CFM	VAC	VAC	dB(A)	Bel(A)	□/■	Watts	RPM	°C	Hours	Hours	
NEW	ACi 4420 ML	100	58,8	230	195265	25	4,1	-	1,4	1 850	-20+75	80 000 / 30 000	160 000	1
NEW	ACi 4420 H	160	94,1	230	195265	39	5,1	•	3,3	3 000	-20+75	70 000 / 30 000	140 000	2
NEW	ACi 4420 HH	180	105,9	230	195265	42	5,3	-	4,4	3 350	-20+75	62 500 / 30 000	125 000	3
NEW	ACi 4410 HH	180	105,9	115	85132	42	5,3	-	4,4	3 350	-20+75	62 500 / 30 000	125 000	3









ACmaxx axial fans

Series AC 6100 N 172 ø x 51 mm



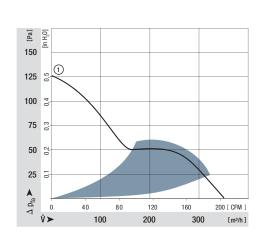
Highlights:

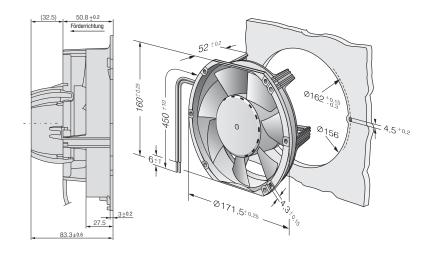
- Universally suitable for all AC voltages between 85 and 265 V.
- Fan speed independent of power frequency.
- Significantly reduced power consumption compared to conventional AC fans.
- Open loop speed control, sensor and alarm signal possible on request.

General attributes:

- Material: fibreglass-reinforced PA housing and impeller.
- Fully integrated electronic commutation.
- Protected against locking.
- Connection via single strands AWG 22, TR 64. Bared and tin-plated.
- Air exhaust over struts. Direction of rotation clockwise, seen on rotor.
- Mass: 760 g.

Nominal data	Air flow	Air flow	Nominal voltage	Frequency	Voltage range	Sound pressure level	Sound power level	Sintec sleeve bearings Ball bearings	Power input	Nominal speed	Temperature range	Service life L ₁₀ at 40 °C at Tmax	Curve
Туре	m ³ /h	CFM	V	Hz	VAC	dB(A)	Bel(A)	■/■	Watts	RPM	°C	Hours Hours	
AC 6100 NM	350	206,0	115 / 230	50 / 60	85 265	52	6,1	•	14	2 850	-20+70	80 000 / 37 500	1

























 $max. \ 350 \ m^3/h$

ACmaxx axial fans

Series AC 6200 N 172 ø x 51 mm



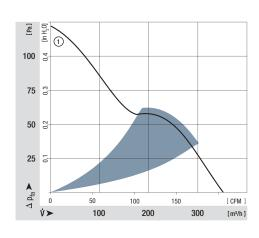
Highlights:

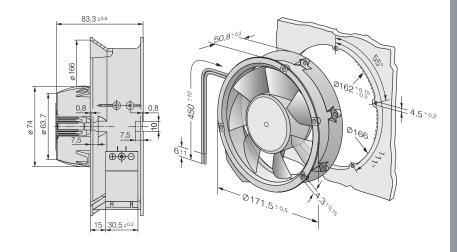
- Universally suitable for all AC voltages between 85 and 265 V, 50-60 Hz.
- Fan speed independent of power frequency.
- Significantly reduced power consumption compared to conventional AC fans.
- Open loop speed control, sensor and alarm signal possible on request.

General attributes:

- Material: aluminium housing, fibreglass-reinforced PA impeller. Housing with grounding lug for screw M4 x 8 (Torx).
- Fully integrated electronic commutation.
- Protected against locking.
- Connection via single strands AWG 22, TR 64. Bared and tin-plated.
- Air exhaust over struts. Direction of rotation counter-clockwise, seen on rotor.
- Mass: 900 g.

N	lominal data	Air flow	Air flow	Nominal voltage	Frequency	Voltage range	Sound pressure level	Sound power level	Sintec sleeve bearings Ball bearings	Power input	Nominal speed	Temperature range	Service life L ₁₀ at 40 °C	atTmax	Curve
Ty	ype	m ³ /h	CFM	V	Hz	VAC	dB(A)	Bel(A)	■/■	Watts	RPM	°C	Hours	Hours	
А	C 6200 NM	350	206,0	115 / 230	50 / 60	85 265	50	5,7	-	14	2 850	-20+70	80 000 /	40 000	1



























max. $135 \text{ m}^3/\text{h}$

ACmaxx in-line duct fan

Ø 98,5 x 130 mm Series AC 100 NR



Highlights:

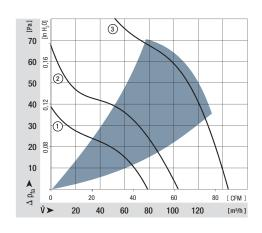
- Highest energy efficiency thanks to EC technology.
- Protection class IP44 (IP45 possible depending on mounting position).
- Speed-boost function via mains voltage switch.
- Vibration-isolated motor.
- Global voltage one product applicable for all line voltages and frequencies between 85-265 VAC and 50/60 Hz. Fan speed independent from power frequency.

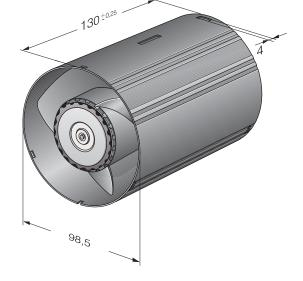
General features:

- Material: fibreglass-reinforced plastic, housing PP, impeller PA.
- Electrical connection via 3-pole terminal block, max. 1.5 $\mbox{mm}^2.$
- Protection class 2.
- Approvals: VDE 60335-3-80. UL, CE, CSA on request.
- Mass: 400 g.

Nominal data	Air flow	Air flow	Nominal voltage	Frequency	Voltage range	Sound pressure level	Sound power level	Sintec sleeve bearings Ball bearings	Power input	Nominal speed	Temperature range	Service life L ₁₀ at 40 °C	atTmax	Curve	
Туре	m ³ /h	CFM	V	Hz	VAC	dB(A)	Bel(A)	■/■	Watts	RPM	°C	Hours	Hours		
NEW nominal AC 100 NR	80	47,1	115/000	F0 C0	05 005	35	4,7	_	2,5	2 750	10 . 55	70.000 /	40.000	1	
boost AC 100 NR	105	61,8	115/230	50-60	85265	42	5,3	•	4,5	3 500	-10+55	70 000 /	40 000	2	

Optional: Max. speed at 135 m³/h (Curve 3).









Highest energy efficiency: Boost speed setting:

0.03 - 0.045 W/m³/h free air (Specific fan power). 2 speed settings possible via boost function. Reduced transmission of vibrations from motor to housing.

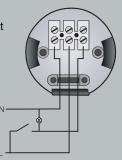
Vibration isolation: Intelligence:

Speed settings and control outputs optional.

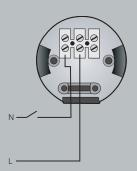
Connection



Example 1: Continuous operation at nominal speed boost speed via light switch.

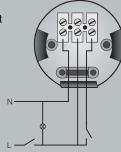


Example 3: Simple connection, nominal speed without switching.

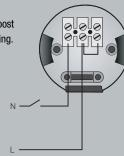


Example 2: Nominal speed via light

switch, separate boost switch.



Example 4: Simple connection, boost speed without switching.



Scope of delivery



